
Most common osteopathic lesions of cervical column and front limb in show jumping horses





MOVEMENT


way and target in sport activities

daily training and races







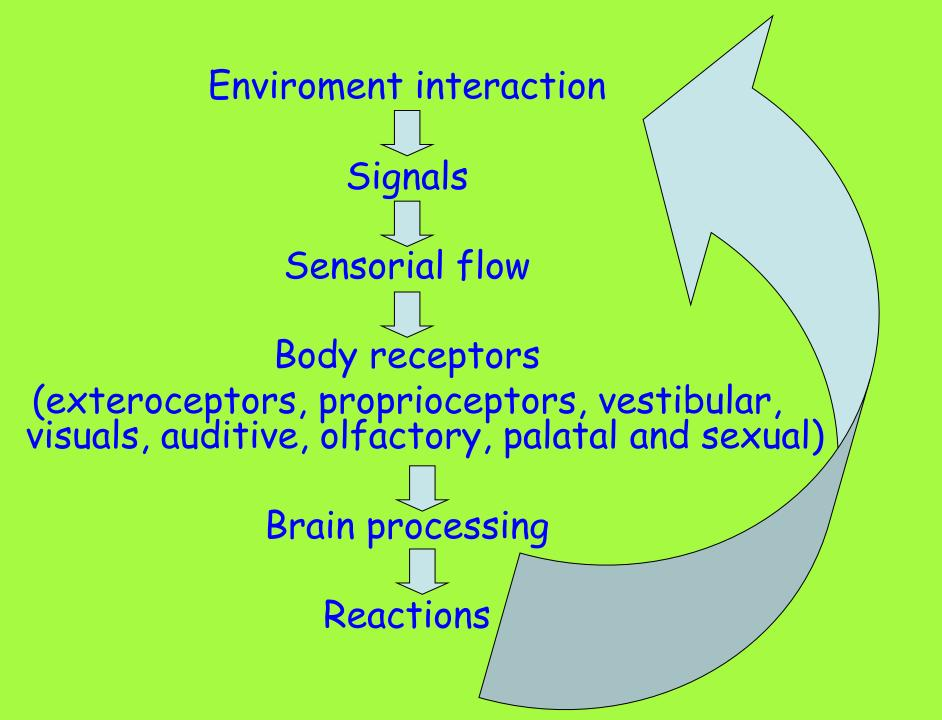


MOVEMENT

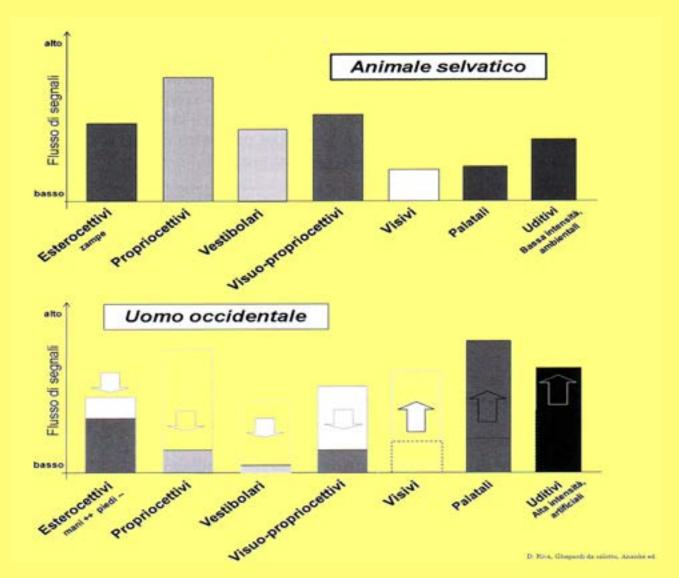
..."group of coordinated gestures and actions that makes a body able to interact with the environment"...







SENSORIAL FLOW




· Wild animal

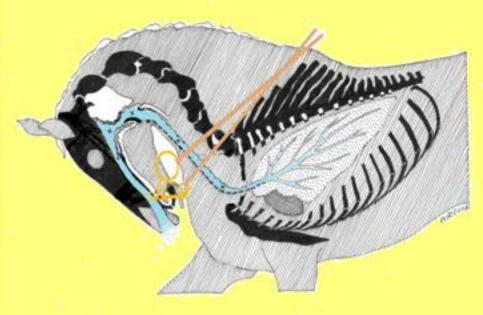
· Sport horse



Movement HACCP

- · Rider
- Saddle
- · Bite
- Shoes
- Management
- Ground «-»
- Aptitude
- Psico-physical condition
- Age



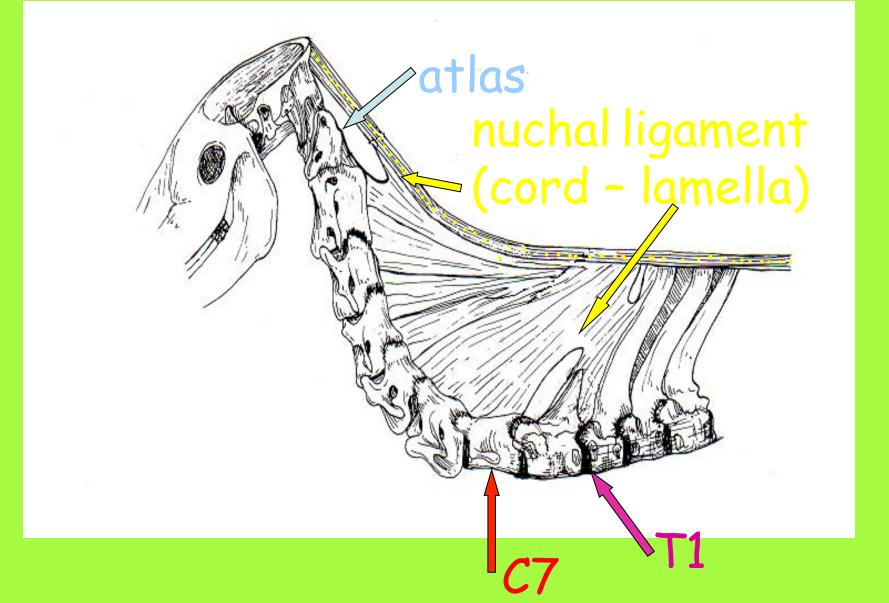




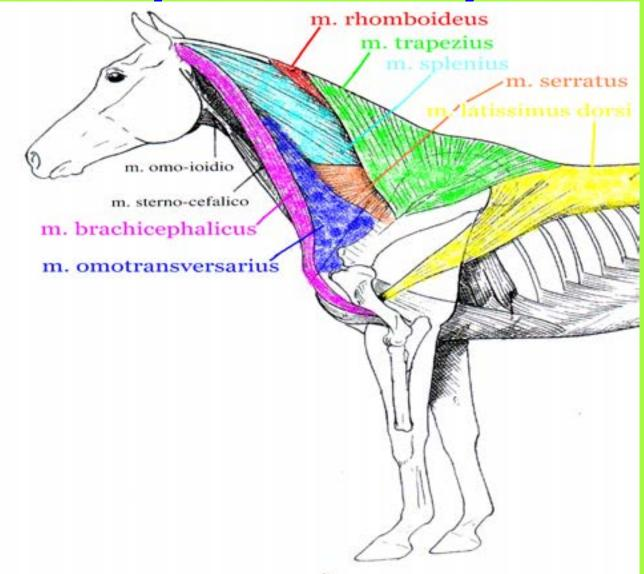
How does the neck move?



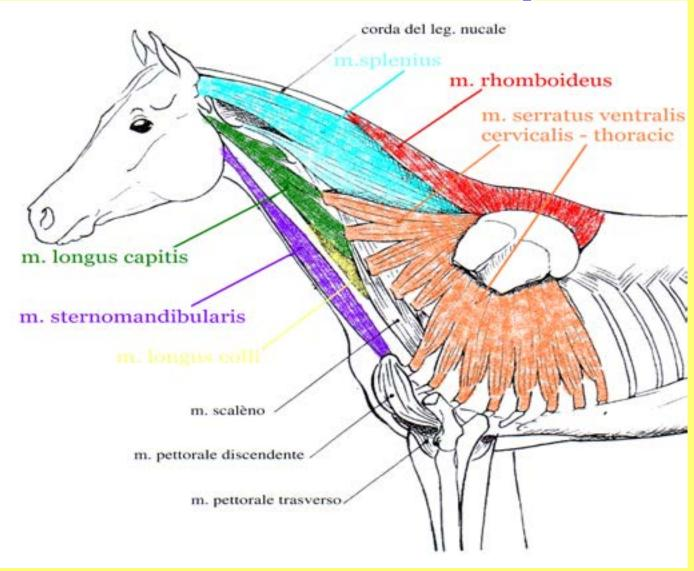
cervical column



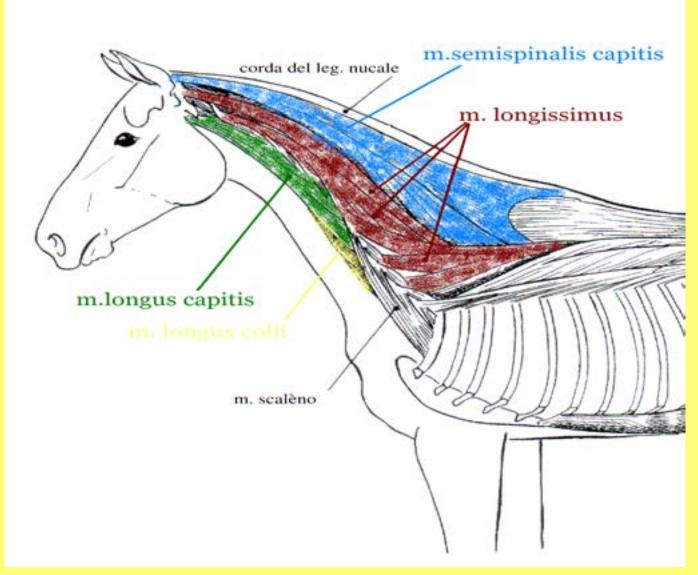
superficial layer



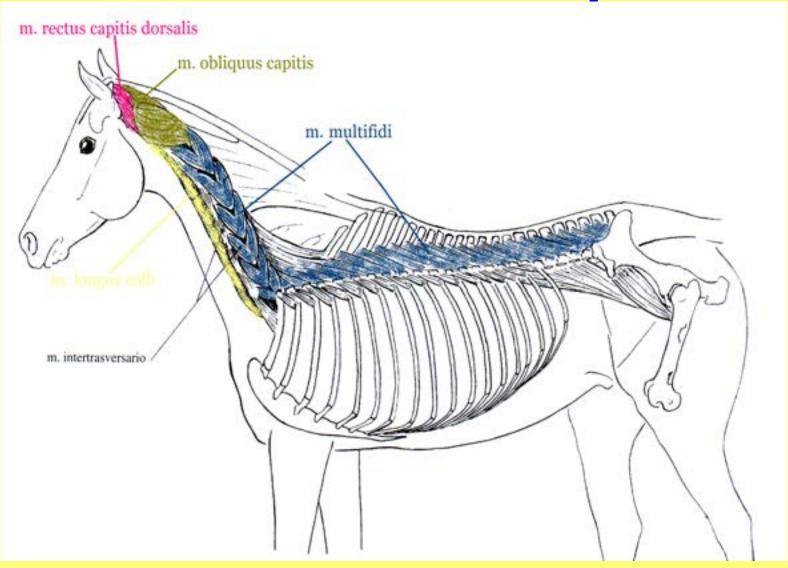
intermediate layer



deep layer



intervertebral layer





comments

- Oserved alterations on the sinovials of the caudal cervical tract do not enter in an absolutely normal radiographic range.
- However, in a 10 years hold horse, could be not clinically relavant a remodelling or enlargement of the joint sinovials of this tract.
- These alterations could represent the expression of a paraphysiological adaptative remodelling.
- A scanner or scintigraphic examination....

comments


- At the sixth neck vertebra, the front aspect of each transverse process is irregular.
 - There is also an increased uptake of radioisotope in the vertebral bodies of the rear thoracic spine.
- However, these findings are probably within the normal range since they occur in many normal riding horses...



- · C5 C6
- · C6 C7
- · C7 T1
- Biomechanical effects
- · -front limb
- · -m. longissimus
- Breathing effects



- Occipital C1
- · C2 C3







other remedies suggestions

- Joint injections
- Mesotherapy
- Fans, muscle relaxant
- Acupuncture
- Physio-devices: tecar, ultrasound, cryo...

- Proper work and exercise
- Stretching



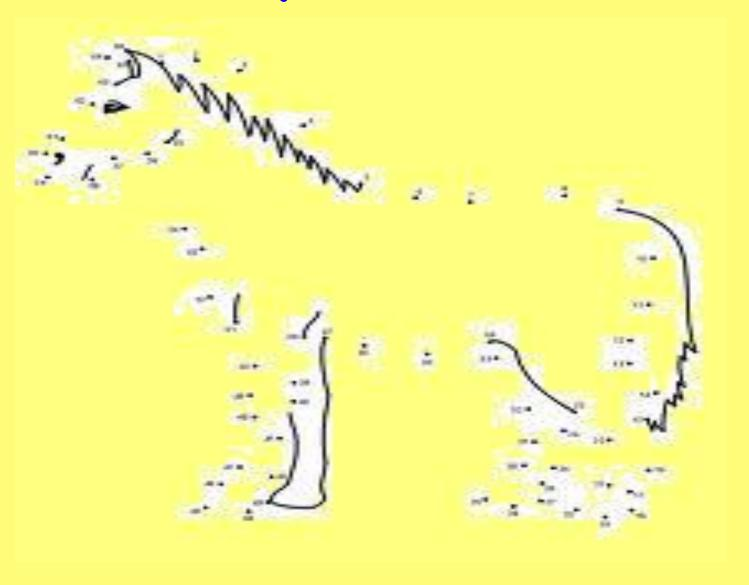
conclusions

- Cronical fonctional lesions (biomechanical keypoints)
- Postural changings
- High % painful muscles
- Lameness role
- Behavioural effects
- · HACCP ?

- Professional expertise and competence
- Necessity to put fonctional lesions into context
- Educational and preventing role
- · Team-work



future?







BEFORE GIVE A BIG YAWN THANK YOU FOR YOUR ATTENTION